Emergency LED Driver High Voltage | Gen 3





OPERATION

When AC power fails, OKT's EM series emergency LED driver immediately switches to the emergency mode, operating for a minimum of 90 minutes. When AC power is restored, the emergency driver automatically returns to the charging mode.

APPLICATION

Used on any 1~200W LED luminaire with 0-10V dimming.

MOUNTING CONFIGURATIONS:

Each unit is available in 4 different mounting configurations to accommodate various performance requirement and fixtures types.

• Dual Flex (Standard)

Provides dual flex for wiring to both the fixture or driver compartment and test accessories.



• Integral Non-Flex (Optional)

Allows for integral installation within the driver compartment. May also be mounted atop the fixture when used with a TMK cover accessory.



• Single Flex (Optional)


Mounts to the junction box and provides flexible conduit for remote mounting of the test accessories.



• Top-Mount Non-Flex (Optional)

Top-mounting option for running wires directly into the driver compartment. Test accessories are then installed within the fixture.











CODE-REQUIRED TESTING

More secure, more rigorous than the standard requirements.

• Initial Self-test after installation

It will perform a functional test in 3 seconds after the driver installed to check the wiring and battery output when work. The indicator LED will be off or flicker in case of a failure or an error.

• Second Self-Test In 120 Minutes

It will perform second test in 120 minutes to check again. Upgrade in Gen 3: Repeat 4 times in every 120 minutes if fail in the second test.

• Monthly Self-Test

It will automatically perform a test every 30 days with a duration of 3 seconds, in which the wiring and battery output are checked. In case of a failure or an error, the indicator LED will be off or flicker.

@OKT Lighting. All right reserved. Product design and development is an ongoing process by OKT Lighting. We reserve the right to change specifications. Contact OKT for the latest product information or visit www.oktlighting.com/www.oktusa.com for more.

Emergency LED Driver

High Voltage | Gen 3



SPECIFICATION



Situation 1) Without 0-10V dimming function – Compatible for ≤8W LED luminaire with internal driver.

Situation 2) With 0-10V dimming function
-Minimum Dim-down Power≤Output Power
of LED emergency driver.

-Recommended Compatibility: Up to 60w LED luminaire with 0-10v dimming.

[e.g: 60W LED panel, 10%-100% dimming range, and the minimum dim-down power is 6W. It can work since it is less than 8W LED emergency driver] .

EM-H08170-LBF

Output Power

8 Watts

Output Voltage

170V DC

Input Current

70 mA (Max)

Input Power

3.2 Watts (Max)

Input Voltage

100-277VAC, 50-60Hz

Emergency Operation

≥90 Minutes

Standby Power

<0.4W

Operating Temp

0°C to 50°C

Battery

Lithium

Recharge

24 Hrs

Luminaire Load Power

60W (Max)

Minimum dim-down power≼ EM power

Certificate

UL, CEC

Dimensions

L12.76"×W2.13"×H1.57"



Situation 1) Without 0-10V dimming function – Compatible for ≤25W LED luminaire with internal driver.

Situation 2) with 0-10V dimming function -Minimum Dim-down Power≤Output Power of LED emergency Driver.

-Recommended Compatibility: Up to 200w LED luminaire with 0-10v dimming.

(e.g: 200W LED highbay, 10%~100% dimming range, and the minimum dim-down power is 20W. It can work since it is less than 25W LED emergency driver).

EM-H25170-LBF

Output Power

25 Watts

Output Voltage

170V DC

Input Current

110 mA (Max)

Input Power

6 Watts (Max)

Input Voltage

100-277VAC, 50-60Hz

Emergency Operation

≥90 Minutes

Standby Power

<0.4W

Operating Temp

0°C to 50°C

Battery

Lithium

Recharge

36 Hrs

Luminaire Load Power

200W (Max)

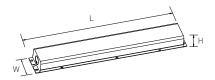
Minimum dim-down power≤EM power

Certificate

UL,CEC

Dimensions

L15.4"×W2.13"×H1.57"



PRODUCT ORDERING GUIDE

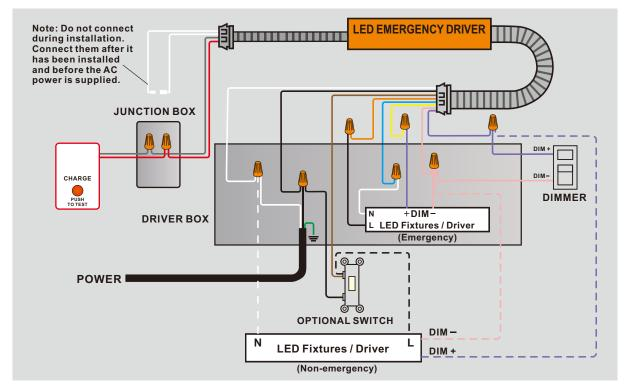
<u>EM</u> - <u>H</u> <u>Q</u>	08 170 - LBF
1 EM -	H
1.Base Mo	odel
✓EM	Emergency LED Driver
2. Type	
	Pack - Low Voltage Version
✓ H	Pack - High Voltage Version
S	Split - Low Voltage Version
3. Output	Power
08	8W
25	25W
4. Output	Voltage
√170	170V DC
_	
ADTIO	NAL ODDEDING CLUDE
	NAL ORDERING GUIDE
Indicator	
☐ Stand	lard Recessed *
CHAIN SAN SAN SAN SAN SAN SAN SAN SAN SAN SA	
Install Kit	
	d Hanger

 $\texttt{GOKT Lighting. All right reserved. Product design and development is an ongoing process by \texttt{OKT Lighting. We reserve the right to change specifications. Contact \texttt{OKT for the latest product information or visit www.oktlighting.com/www.oktusa.com for more.}$

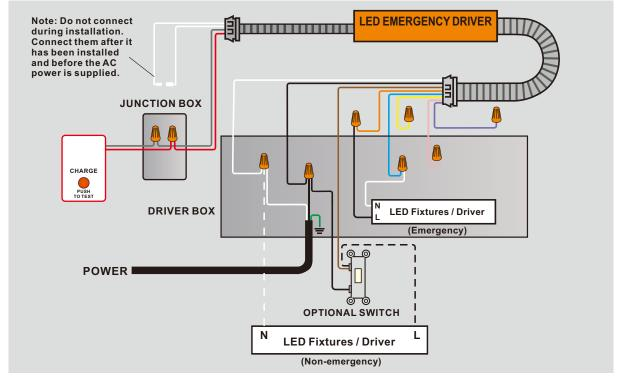
Please contact your sales rep for more information.



WIRING DIAGRAM



Power of luminaire with 0-10V dimming > Power of emergency driver.



Power of luminaire ≤ Power of emergency driver.