
META

UP/DOWN

Minimalist Design, combines brilliant aesthetics with space-filling light.








Maximized Performance

Both ambient and directional, it guides light up for general illumination as well as aiming it precisely down for specific functionally. It is perfect for applications that include conference rooms, open offices, retail settings, anywhere you want to make a statement.

Distinctive Flexible Practical Simple





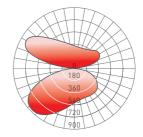
Minimalist Design, combines brilliant aesthetics with space-filling light.

It creates an exceptionally thin profile that appears to float across your ceiling landscape. When turned on, it produces a perfectly even glow, and while off, it is nearly transparent with LEDs hidden inside the frame.




Transparent Optics

Timeless transparent edge-lit linear has been designed to efficiently deliver and control light for direct-indirect and direct pendant lighting applications where visual comfort and low energy consumption are the primary requirements.



AVERAGE BEAM ANGLE(50%): 319.7°



Up/Down Linear

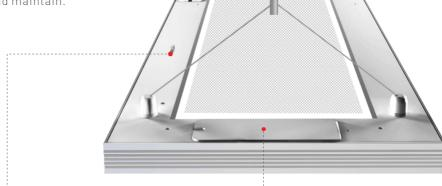
It is a modern expression of lighting technology contained within a sleek and elegant for ideally suited for general illumination.





Built-in Driver

All drivers are built-in, and can be replaced easily, which is more convenient to fix and maintain.




CCT Adjustable-Puts flexibility at your fingertips

It is truly a modern luminaire that provides flexibility in how a space is illuminated, featuring independently-adjustable CCT by using dip switch, creating your optimal lighting experience.

- Adjustable CCT from 3000K,3500K and 4000K
- Designed for all projects
- Lower your stock risk

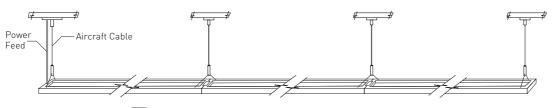
Continuous Runs Create Linear Lighting Atmosphere

One power can feed multiple lamps to minimize installation time and save labor cost. Runs of luminaires that are up to 40ft in 120VAC.



Innovative Joining Design

It's highly engineered luminaire joining design allows for simple and intuitive assembly in the field without tools. Its junction plate ensures that luminaire rows snap into a laser straight line.



- 4° Connect 9pcs together in 120V AC and 20pcs in 277V AC
- 8' Connect 4pcs together in 120V AC and 10pcs in 277V AC





Application Flexibility T-grid Or Dry Ceiling Compatible

Canopy Style



4.5" Round









4.5" Square With Emergency Driver (Non Power Feed)

1.6" Round (Non Power Feed)

4.5" Round (Power Feed)

4.5" Round With Emergency Driver (Non Power Feed)

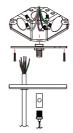
5.8" Round With Occupancy Sensor

1.6" Square (Non Power Feed)

(Power Feed)









*Please see the installation instruction for more details.

Drop Ceiling / On Grid

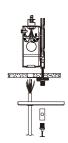
Suspending the luminaire in the T-grid. Compatible for various T-grid, including 9/16" Flat, 9/16" Slot, 15/16" Flat.

















American's architectural and commercial LED Lighting Enthusiast

Founded in 2008, OKT is known for quality commercial and architectural lighting in North America. We deliver better light you can see, experience and benefit from. At OKT Lighting, our teams are made up of dreamers and doers who are committed to making better lighting. We're not only focused on making solutions that last, but on redefining what's possible, from the lighting we engineer to the value we add.

WE ARE YOUR RELIABLE PARTNER

We are your logistics hub. Our network covers entire North America.

- Shipping within 48 hours
- Without Stock Risk
- No Tariff Worries
- Live Inventory Access
- 24/7 Online Service

- Local Assembly*
- Prompt RMA
- Local OEM
- Dropship

We are your marketing dept., visual marketing support is available.

- Data Sheet
- Sales Sheet
- Installation Sheet
- IES
- Revit Files

- HD Photos
- Video
- Sample Bags
- Professional Product Training